Depressive patients are more impulsive and inconsistent in intertemporal choice behavior for monetary gain and loss than healthy subjects – An analysis based on Tsallis' statistics

Taiki Таканаshi ¹, Hidemi Oono ², Takeshi Inoue ³, Shuken Boku ³, Yuki Kako ³, Yuji Кітаісні ³, Ichiro Kusumi ³, Takuya Masui ³, Shidn Nakagawa ³, Katsuji Suzuki ³, Teruaki Талака ³, Tsukasa Koyama ³, and Mark H. B. Radford ⁴

- 1. Unit of Cognitive and Behavioral Sciences, Department of Life Sciences, School of Arts and Sciences, The University of Tokyo, Komaba, Meguro-ku, Tokyo, 153-8902, Japan.
- 2. Department of Behavioral Science, Faculty of Letters, Hokkaido University, N.10, W.7, Kita-ku, Sapporo, 060-0810, Japan.
- 3. Department of Psychiatry, Graduate School of Medicine, Hokkaido University, N.15, W.7, Kita-ku, Sapporo, 060-8638, Japan.
- 4. Symbiosis Group Limited, P.O. Box 1192, Milton, 4064 Australia; and Department of Behavioral Science, Hokkaido University, N.10, W.7, Kita-ku, Sapporo, 060-0810, Japan

Correspondence to: Taiki Takahashi, Unit of Cognitive and Behavioral Sciences,

Department of Life Sciences, School of Arts and Sciences, The University of Tokyo,

Komaba, Meguro-ku, Tokyo, 153-8902, Japan.

E-MAIL: taikitakahashi@gmail.com

Key words: depression; discounting; neuroeconomics; impulsivity; inconsistency; Tsallis'

statistics

Neuroendocrinol Lett 2008; 29(3):351-358 PMID: 18580849 NEL290308A11 © 2008 Neuroendocrinology Letters • www.nel.edu

Abstract

OBJECTIVES: Depression has been associated with impaired neural processing of reward and punishment. However, to date, little is known regarding the relationship between depression and intertemporal choice (delay discounting) for gain and loss. This examination is potentially important for advances in neuroeconomics of intertemporal choice, because depression is associated with reduced serotonergic activities in the brain. **DESIGN AND SETTING**: We compared impulsivity and inconsistency in intertemporal choice for monetary gain and loss between depressive patients and healthy control subjects. **METHODS**: We conducted delay discounting tasks for gain and loss in depressed and healthy control subjects. We then quantified impulsivity and inconsistency in the delay discounting with parameters in the q-exponential discount function based on Tsallis' statistics.

RESULTS: We observed that depressive patients were more impulsive and time-inconsistent in intertemporal choice action for gain and loss, in comparison to healthy controls. **MAIN FINDINGS**: Depressed patients were more irrational in temporal discounting. Conclusions: The usefulness of the q-exponential discount function for assessing the impaired decision-making by depressive patients was demonstrated. Furthermore, biophysical mechanisms underlying the altered intertemporal choice by depressive patients are discussed in relation to impaired serotonergic neural systems.

INTRODUCTION

1.1 Impulsivity and depression

Depressive patients have neuropsychological impairments including deficits in sensitivity to reward and punishment [1] and decision-making [2]. It is also known that altered serotonergic neural systems are associated with depression and related decision-making impairments [3]. Because depressive disorders are strongly associated with impulsive and risky behavior such as suicide attempts [4,5], it is of importance to establish a rigorous behavioral framework for assessing the degrees of impairments in decision-making by depressive subjects. In this study, we examined two distinct neuropsychological tendencies; i.e., impulsivity and inconsistency in intertemporal choice (delay discounting) by clinically diagnosed depressive patients. Briefly, impulsivity in intertemporal choice refers to the degree of preference for (or aversion to) smaller sooner rewards (punishments) over later larger ones; while inconsistency in intertemporal choice refers to time-dependency of the impulsivity in intertemporal choice (we will illustrate these two tendencies in the next section). Because previous studies indicate that serotonergic functioning in the brain (known to be reduced in depressed patients) may be related to the evaluation of future rewards [6], these investigations are of potential importance for neuroeconomic understandings of depression and biophysical mechanisms of serotonergic systems underlying impaired decisionmaking by mood disorder patients. However, to date, little is known about the relationships between depression, impulsivity and inconsistency in intertemporal choice, partly due to a difficulty in operationalizing impulsivity and inconsistency in intertemporal choice in a distinct manner.

Recent studies in econophysics and neuroeconomics have demonstrated the usefulness of the q-exponential discount function [7–9] to parametrize both impulsivity and inconsistency in intertemporal choice. We therefore compared both impulsivity and inconsistency in intertemporal choice for monetary gains and losses between depressive patients and healthy control subjects, by utilizing the q-exponential discount function. It is further to be noted that this study is the first to compare both impulsivity and time-inconsistency in intertemporal choice between control and neuropsychiatric patient groups by utilizing the q-exponential discount function based on Tsallis' statistics.

1.2 Impulsivity and inconsistency in intertemporal choice

Impulsivity in intertemporal choice (delay discounting) for gain refers to preference for smaller but more immediate rewards over larger but more delayed ones. Consider the following example:

- (A) Choose between (A.1) One cup of coffee now.
- (A.2) Two cups of coffee tomorrow.
- (B) Choose between (B.1) One cup of coffee in one year.
- (B.2) Two cups of coffee in [one year plus one day].

Most people may prefer a sooner smaller reward in (A) (i.e., (A.1), impulsive choice); while prefer a later larger reward in (B) (i.e., (B.2), patient choice). These examples demonstrate that most people are patient in making a plan about intertemporal choice in the distant future, but impulsive in the near future, resulting in "preference reversal" as time passes [10-12]. It is to be noted that consistent decision-makers should choose either [(A1) and (B1)] or [(A2) and (B2)] because time-intervals between sooner smaller rewards and later larger ones are the same (i.e., one day) in both (A) and (B). In summary, impulsivity in delay discounting of gain corresponds to the degree to which the subject discount the delayed reward; while inconsistency in delay discounting corresponds to the dependency of the intensity of aversion to waiting for one day to obtain an additional cup of coffee, on time-points (now or 1 year later) in the examples above. It is also to be noted that example A is about the actual intertemporal choice action; on the other hand, example B is about the intertemporal choice plan. Note that people cannot actually take future actions now, and therefore choosing (B2) is a future plan (not an actual action); while choosing (A1) is an actual action. Neuroeconomic studies have reported that addiction to drugs of abuse is associated with impulsive intertemporal choice for gain (e.g. choosing immediate rewards from drug intake at the cost of later larger rewards such as healthy body in later life) [13-16]; while little is known about the relationships between neuropsychiatric illnesses including addiction and inconsistency in intertemporal choice.

In intertemporal choice for loss, discounting of delayed loss corresponds to a decrease in aversion to loss when the loss is delayed. In other words, subjects who avoid paying small costs immediately and choose to pay larger later costs are strong delay discounters of loss. Therefore, strong delay discounting of loss (impulsivity in delay discounting of loss) represents the marked tendency of procrastination about paying a cost.

1.3 q-exponential discount function based on Tsallis' statistics

Recent econophysical and neuroeconomic studies [7–9] proposed and examined the following q-exponential discount function based on Tsallis' statistics:

$$V(D)=A/\exp_q(k_qD)=A/[1+(1-q)k_qD]^{1/(1-q)}$$
 (Equation 1)

where exp_q () is the q-exponential function, D is a delay until receipt of a reward, A is the value of a reward at D=0, and k_a is a parameter of impulsivity at delay D=0.

Note that when q=0, equation 1 is the same as a simple hyperbolic discount function [10–12]:

$$V(D)=A/(1+k_hD),$$

(Equation 2),

where $k_h=k_0$, while $q\rightarrow 1$, is the same as an exponential discount function proposed in classical economics [17]:

$$V(D)=Aexp(-k_eD),$$

(Equation 3)

where $k_e = k_1$.

In any continuous time-discounting functions, a discount rate is defined as -(dV(D)/dD)/V(D), independently of functional types of discount models, and larger discount rates corresponds to more impulsive intertemporal choice. In the q-exponential discount function, the discount rate (q-exponential discount rate) is:

$$-V'(D)/V(D)=k_q/(1+k_q(1-q)D)$$
.

(Equation 4)

We can see that when q=1, the discount rate is independent of delay D, corresponding to exponential discounting (consistent intertemporal choice); while for q<1, the discount rate is a decreasing function of delay D, resulting in preference reversal. This can also be demonstrated by calculating the time-derivative of the q-exponential discount rate:

$$(d/dD)$$
 [-V'(D)/V(D)]= $-k_q^2(1-q)/(k_q(1-q)D+1)^2$ (Equation 5)

which is negative and positive for q<1 and q>1, respectively. Also, impulsivity at delay D=0 is equal to k_q irrespective of q. We have previously shown that the q-exponential discount function is capable of continuously quantifying human subjects' inconsistency in intertemporal choice [8,9]. Namely, human agents with smaller q values are more inconsistent in intertemporal choice. If q is less than 0, the intertemporal choice behavior is more inconsistent than hyperbolic discounting.

1.4 Objectives of the present study

The aim of this study was to examine impulsivity (k_a in Equation 1) and inconsistency (Equation 2) in delay discounting of gain and loss among depressed patients, in comparison to healthy people. Based on previous research that has suggested higher impulsivity among depressed patients, we propose the hypothesis that the depressed patients are more impulsive in intertemporal choice behavior than healthy normal subjects. It is important to note that our present study is the first to compare inconsistency in intertemporal choice between healthy controls and neuropsychiatric patients. Notably, previous findings regarding the relationship between serotonin and discounting have been mixed. A rodent animal model reported that a reduction in serotonergic activities were associated with exaggerated impulsivity in intertemporal choice over several seconds [18]; while a psychopharmacological study with human subjects did not observe a significant effect of a reduction in serotonergic activities on intertemporal choice over a year [19]. How our present study resolves the discrepancy between these studies is also discussed after presentation of our experimental data.

Furthermore, we also aimed to examine the differences in impulsivity and inconsistency between discounting delayed gain and loss. The rationale is that no study to date examined the effect of the sign of delayed outcomes (i.e., gain or loss) on inconsistency in delay discounting, although it has been reported that delayed gain is more rapidly discounted than delayed loss (i.e., the sign effect in intertemporal choice [12]).

2. METHODS

2.1 Participants

Participants were 29 depressive patients diagnosed with DSM-IVTR (major depressive disorder and bipolar disorder, most recent episode: depressed) and 15 healthy control subjects. The depressive patient participants were patients of Hokkaido University Hospital, which serves a large urban catchments area. Participants' ages ranged from 27 to 67, with a mean age of 43.83 years (SD = 2.25), and healthy controls' ages ranged from 31 to 71 with a mean age of 47.6 years (SD) = 3.53). All participants including depressive patients and healthy control subjects filled an informed consent form before starting the experiment. The group of depressive patients consisted of both unipolar (i.e., patients with only a major depression phase) and bipolar (i.e., patients with both depressive and manic phases) disorders. It is important to note that bipolar disorder patients in a depressed state at the time of their participation (not in a manic state) were included in the present study, in order to exclude the influences of manic mental states on intertemporal choice. Consequently, there was no significant difference in intertemporal choice behavior between unipolar and bipolar disorder patients. Therefore, we combined both unipolar and bipolar patients (referred to as "depressive patients", hereafter). Moreover, most patients with depression were under medical treatment with several types of antidepressants/mood stabilizers. We did not, however, find any significant effect of the types of antidepressants/mood stabilizers on intertemporal choice. Therefore, we did not divide the patients into sub-groups according to the types of antidepressants they intake. The characteristics of these subjects are described in more detail in Table 1. Subjects with past or current illegal drug use, assessed with Mini-International Neuropsychiatric Interview (MINI, see below), were excluded from the present study, in order to avoid the influences of substance abuse on intertemporal choice.

2.2 Intertemporal choice task

As a standard instrument measuring degrees to which participants discount delayed reward and loss, we conducted a face-to-face task developed by neuro-psychopharmacologists Bickel and colleagues [20]. It is to be noted that we have also utilized this task in our previous studies [8,9,21].

First, participants were seated individually in a quiet room, and faced the experimenter across a table. After that, participants received the simple instruction that monetary rewards (or losses) in this experiment were hypothetical, but the experimenter wanted them to think as though they were real money. Then the participants were asked to choose between the card describing money delivered immediately (or paid immediately, in the loss condition) and the card describing money delivered after certain delay (or paid after a certain delay, in the loss condition). The left card viewed by participants indicated the amounts of money that could be received immediately (or that had to be paid immediately, in the loss condition), and the right card indicated 100,000 yen that could be received after a certain delay (or that had to be paid after a certain delay, in the loss condition.

For the delay discounting tasks, monetary rewards (or losses) and the delay time were printed on 3×5 index cards. The 27 monetary amounts were 100,000 yen (about \$1,000), 99,000 yen, 96,000 yen, 92,000 yen, 85,000 yen, 80,000 yen, 75,000 yen, 70,000 yen, 65,000 yen, 60,000 yen, 55,000 yen, 50,000 yen, 45,000 yen, 40,000 yen, 35,000 yen, 30,000 yen, 25,000 yen, 20,000 yen, 15,000 yen, 10,000 yen, 8,000 yen, 6,000 yen, 4,000 yen, 2,000 yen, 1,000 yen, 500 yen and 100 yen. The seven time delays were 1 week, 2 weeks, 1 month, 6 months, 1 year, 5 years and 25 years.

The experimenter turned the 27 cards sequentially. The card started with 100 yen, up to 100,000 yen in the ascending order condition, or started with 100,000 yen, down to 100 yen, in the descending order condition. For each card, participants chose either the immediate or the delayed reward (or loss). The experimenter wrote down the first delayed reward chosen in the descending gain condition, first immediate reward chosen in the ascending gain condition, first immediate loss in the descending loss condition, and first delayed loss in the ascending loss condition. The average of these results (gain condition and loss condition were calculated separately), were used as the points or subjective equality (hereafter called the *indifference point*, a subjective value of delayed gain/loss) in the following analyses. This procedure was repeated for each of the seven delays (for more detail, see Bickel et al., 1999). The four conditions (ascending gain condition, descending gain condition, ascending loss condition, and descending loss condition) were conducted randomly for each participant. These conditions of the order of the delay discounting tasks did not significantly influence the results. Because our aim was to compare the group difference between healthy controls and depressive patients, we presented estimated parameters of the q-exponential discounting (see the next section) for group median data of the indifference point at each delay. It should also be noted that when the analysis was performed at the individual level, essentially the same conclusions were obtained.

After the determination of indifference points in the delay discounting tasks, we estimated parameters for the q-exponential discount function (i.e., k_q and q in Equation 1, corresponding to impulsivity and inconsistency, respectively) for gain and loss, separately. For estimating the parameters, we conducted nonlinear curve fitting with the Gauss-Newton algorithm implemented in R statistical language (nonlinear modeling package).

2.3 Questionnaires

Mini-International Neuropsychiatric Interview (MINI)

To examine the participants' drug abuse and alcohol abuse, we used MINI [22]. This scale is also a structured diagnostic scale, administered by well-trained psychiatric doctors when interviewing participants. Although this scale can divided into several parts for assessing specific psychiatric disorders, we used only 2 parts – those for assessing drug abuse and alcohol abuse.

Beck Depression Inventory-II (BDI-II)

To assess both healthy and depressive participant's degrees of depressive tendency, we assessed Beck's Depression Inventory (more specifically, BDI-II) [23,24]. This scale is a commonly used self-report scale that measures severity of depression 'over the past week'. The scale consists of 21 items that describe core depressive symptoms, with score being rated on a 4-point scale.

In this study, we used the Japanese version of the BDI-II [25,26].

Demographic questionnaire

In addition to the above measures, participants completed questionnaires about sex, age, history of smoking, and suicide attempt histories. These demographic data did not significantly affect intertemporal choice behavior in the present study. Therefore, we simply compared parameters in the q-exponential discount function for gain and loss between healthy controls and depressed patients.

2.4 Data analysis

For statistically testing differences in estimated parameters in the q-exponential discount function at the individual level, we utilized t-tests. It is also to be noted that we examined the fitness of the discount models with AICc (Akaike Information Criterion with small sample correction) and observed that the q-exponential discount function best fitted among other models (i.e., exponential and hyperbolic functions) in both healthy controls and depressive patients.

Table 1. Means and standard deviations for demographic variables for depressed patients and healthy people

		·	<u> </u>	<u> </u>		
	Depressive patients		Healthy controls			
	Mean	SD	Mean	SD		
Sex (% men)	55.18		40			
Age (years)	43.83	2.25	47.6	3.53		
BDI-II	20.52*	2.42	8.93	1.12		

^{*:}Significantly larger than healthy controls (p<0.05). BDI-II: Beck Depression Inventory (high BDI-II scores indicate severe depression).

Table 2-1. Group data of estimated parameters in q-exponential discounting for gain

	Depressive patients	Healthy controls		
k_q (impulsivity)	0.0006099	>	0.0004064	_
q (consistency)	-2.4252055	<	-0.2132638	

Note that larger k_q and q indicate more impulsive intertemporal choice at delay D=0 and more consistent intertemporal choice, respectively.

Table 2-2. Group data of estimated parameters in q-exponential discounting for loss

	Depressive patients	Healthy controls	
k_q (impulsivity)	0.0005576	>	0.0002696
q (consistency)	-72.5	<	-1.7333967

Note that larger k_q and q indicate more impulsive intertemporal choice at delay D=0 and more consistent intertemporal choice, respectively.

All statistical procedures were conducted with R statistical language (http://www.r-project.org/). Significant level was set at 5% throughout.

3. RESULTS

3.1 Impulsivity and inconsistency in controls and depressive patients

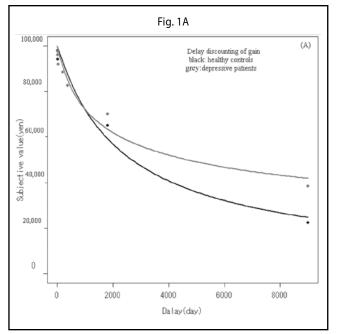
Demographic characteristics of depressive patients and healthy controls are presented in Table 1. We observed that BDI-II scores were higher for depressive patients than controls (p<0.05), verifying that our present populations were appropriate for the objectives of the present study.

The estimated parameters in the q-exponential discount function for gain and loss at the group level are summarized in Table 2 (Table 2–1 for gain, Table 2–2 for loss). Fitted q-exponential curves for group median indifference points were presented in Fig. 1 (Fig. 1A for gain, Fig.2B for loss). We can see that depressive patients less dramatically discounted delayed outcomes in the distant future, compared to healthy controls, implying that depressive patients make more patient (less impulsive) intertemporal choice *plans* in the distant future. However, the patient plan does not imply that their actual intertemporal choice *action* is also patient (less impulsive), because it is possible for preference reversal

to occur due to inconsistency in intertemporal choice (see section 1.2). In order to investigate differences in both impulsivity at delay D=0, (i.e., impulsivity in intertemporal choice action) and inconsistency in delay discounting of gain and loss by controls and depressive patients at the individual level, we conducted t-tests on estimated k_q (impulsivity at delay D=0) and q (timeconsistency) between controls and depressive patients. Consequently, we found that depressive patients had significantly larger k_q (impulsivity at delay D=0) and smaller q (time-consistency) for both gain and loss, in comparison to controls (ps<0.05). In other words, depressive patients were more impulsive and inconsistent in delay discounting *actions* for both gain and loss than healthy control subjects (see Table 2, for group data). Moreover, as noted earlier, there was no significant effect of demographic variables other than depressive status (e.g. sex, age, histories of suicide attempts, and the type of antidepressants) on the estimated parameters in the q-exponential discount function.

3.2 Gain-loss asymmetries

Next, we plotted the estimated q-exponential discount rate defined in Equation 4 (for gain and loss) of healthy controls and depressive patients (Fig. 2). As can be seen from Fig.2, depressive patients were more impulsive (i.e., a larger discount rate) in the near future, but less



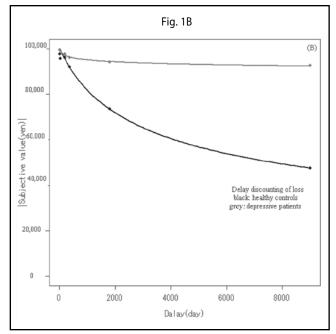
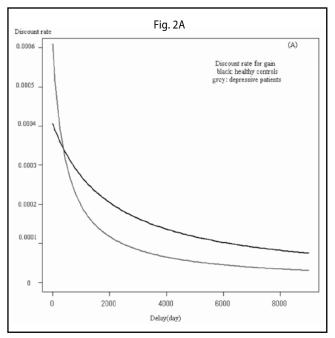


Fig. 1 Indifference points and fitted q-exponential discount function for gain (A) and loss (B). Black and red dots are indifference points at delays for healthy controls and depressive patients, respectively. Black and red curves are best-fit q-exponential discount functions for healthy controls and depressive patients, respectively. Note that in (B), the vertical axis is the unsigned (absolute) subjective value of delayed monetary loss.



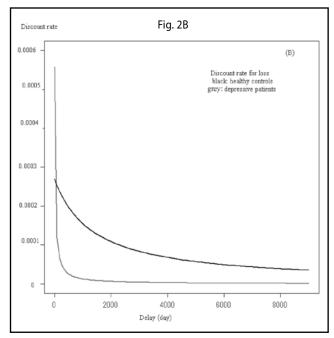


Fig. 2 Estimated q-exponential discount rate: $k_q/(1+k_q(1-q)D)$ for gain (A) and loss (B). Black and red curves are q-exponential discount rates for healthy controls and depressive patients, respectively.

impulsive (i.e., a smaller discount rate) in the distant future, in comparison to healthy controls. This indicates that depressive patients may experience more exaggerated "preference reversal" in their intertemporal choice between *plans* and *actions*. It is important to note that depressive patients' discount rate for future loss at the delay of several decades is almost zero, indicating that depressive patients had hypersensitivity to potential bad

outcomes in the extremely distant future (a red curve, Fig 2B).

In order to examine differences in impulsivity and inconsistency in intertemporal choice for gain and loss at the individual level, we conducted t-tests on estimated k_q (impulsivity at delay D=0) and q (time-consistency) between gain and loss. We then observed that k_q was significantly smaller for gain; while q was larger for gain

(*p*<0.05), indicating that intertemporal choice for loss is less impulsive (in line with previous reports on the sign effect on a discount rate [12]) but more inconsistent (see Table 2 for group data).

4. DISCUSSION

<u>4.1 Impulsivity and inconsistency in depressive</u> patients' intertemporal choice

As far as we know, this study is the first to utilize the q-exponential discount model inspired by Tsallis' nonextensive thermostatistics, in order to examine impairments in depressive patients' decision-making. We observed that depressive patients were more impulsive in intertemporal choice actions and more inconsistent in temporal discounting, in comparison to healthy subjects. Our results imply that (i) depressive patients may experience preference reversal more frequently and dramatically, than healthy subjects, (ii) depressive patients may be more sensitive to potentially harmful events occurring in the extremely distant future, than healthy subjects, and (iii) although depressive patients' plans about the distant future may be forward-looking, their intertemporal choice actions (occurring at delay D=0) may be more myopic than healthy controls. Future studies should examine whether subjects who tend to make infeasible future plans are more susceptible to depression. Another possibility is that neuronal changes associated with depression (e.g., hypoactivation of serotonergic systems) may induce time-inconsistency in temporal discounting. Concerning this possibility, several studies have indicated that time-inconsistency in temporal discounting may result from nonlinear distortion of psychological time [27–29].

With respect to biophysical mechanisms underlying serotonergic modulation of time-perception in intertemporal choice, it should be noted that (i) biophysical simulation studies indicate that nonlinear psychophysical effects on sensation is mediated by electrical coupling between neurons [30] and (ii) serotonin modulates neuronal coupling [31]. Therefore, future neuroeconomic and biophysical studies should examine whether a decrease in serotoninergic activities induces both distorted time-perception and time-inconsistent discounting behavior. As noted in the introduction, findings on the relationship between serotonin and discounting have been mixed. Mobini and colleagues' study [18] demonstrated a reduction in serotonergic activities resulted in a significant increase in a discount rate; while Crean and colleagues' study [19] reported no significant effect. It should be noted that in Mobini and colleagues' study, the time-range of the intertemporal choice task was short; while Crean and colleagues' study employed longer delays, i.e., about 1 year (note that both Mobin et al.'s and Crean et al's studies did not employ the q-exponential discount function but a simple hyperbolic function [10-12], and

therefore the estimated simple hyperbolic discount rates in Crean et al's study were under the influences of both relatively longer and shorter delays). Our present results of the relationship between depression (associated with a reduction in serotonergic activities) and temporal discounting may resolve the discrepancy: a decrease in serotonergic activities may increase a discount rate at short delays; while decrease a discount rate at longer delays (see Figure 2). This analysis is impossible without utilizing the q-exponential discount function.

A recent study reported that intertemporal choice for other is more inconsistent than for self [9]. It is important to examine whether intertemporal choice for other by healthy subjects involves similar neuropsychological processes to intertemporal choice for self by depressive patients. Neurochemically, a previous study implied that reduced (nor)adrenergic activities (assessed with salivary alpha-amylase levels) are associated with impulsivity in intertemporal choice [32]. It should therefore be examined whether (nor)adrenergic activities are likewise related to consistency in temporal discounting.

4.2 Sign effects on intertemporal choice

We observed that the signs of the outcomes (i.e., gain or loss) markedly affect both impulsivity and inconsistency in intertemporal choice (i.e., k_q and q). Although several neuroeconomic studies examined the neural correlates of discounting delayed monetary gains [33], little is known regarding the neural processing underlying discounting of monetary loss. Future studies should examine which neuro-biophysical processes mediate the observed sign effects.

4.3 Limitations and future directions

As noted, the depressive patients in the present study were medicated with several types of antidepressants/ mood stabilizers. Therefore, it is not completely evident that the treatments did not dramatically affect the intertemporal choice behavior. Nevertheless, our present results may not totally be attributable to the effects of antidepressants, because (i) we did not observe the effects of the types of antidepressants on the parameters in the q-exponential discount function, and (ii) BDI-II scores were significantly higher in the depressive patients than the controls, indicating that the patients were still depressed enough to elicit depression-induced alteration in intertemporal choice (we carefully scheduled our experiment so that the patients may participate during their depressive phase). In order to further resolve these issues, future studies should examine the effects of antidepressants on intertemporal choice by healthy human subjects (or animals).

REFERENCES

- 1 Must A, Szabó Z, Bódi N, Szász A, Janka Z, Kéri S (2006). Sensitivity to reward and punishment and the prefrontal cortex in major depression. J Affect Disord. 90(2–3): 209–215.
- 2 Radford MH, Mann L, Kalucy RS. (1986). Psychiatric disturbance and decision-making. *Aust N Z J Psychiatry*. **20**(2): 210–217.
- 3 Must A, Juhász A, Rimanóczy A, Śzabó Z, Kéri S, Janka Z. (2007) Major depressive disorder, serotonin transporter, and personality traits: why patients use suboptimal decision-making strategies? J Affect Disord. 103(1–3): 273–276.
- 4 Lejoyeux M, Arbaretaz M, McLoughlin M & Ades J (2002). Impulse control disorders and depression. The Journal of Nervous and Mental Disease. 190: 310–314.
- 5 Kim C, Lesage A, Seguin M, Lipp O, Vanier C & Turecki G (2003). Patterns of comorbidity in male suicide completers. *Psychological Medicine*. 33: 1299–1309.
- 6 Schweighofer N, Tanaka SC, Doya K (2007). Serotonin and the evaluation of future rewards: theory, experiments, and possible neural mechanisms. *Ann N Y Acad Sci.* **1104**: 289–300.
- 7 Cajueiro D.O (2006). A note on the relevance of the q-exponential function in the context of intertemporal choices. *Physica A* 364: 385–388
- 8 Takahashi T, Oono H, Radford MH (2007 Empirical estimation of consistency parameter in intertemporal choice based on Tsallis' statistics. Physica A 381: 338–342.
- 9 Takahashi T (2007). A comparison of intertemporal choices for oneself versus someone else based on Tsallis' statistics. *Physica A*. 385: 637–644.
- 10 Ainslie G (2005). Précis of Breakdown of Will. *Behav Brain Sci.* **28**(5): 635–650; discussion 650–73. Review.
- 11 Mazur JE (1987). An adjusting procedure for studying delayed reinforcement. In: Commons, M. L., Mazur, J. E., Nevin, J. A., & Rachlin, H. (Eds), Quantitative analysis of behavior: the effect of delay and of intervening events on reinforcement value. Vol. 5, Hillsdale, NJ: Erlbaum. 55–73.
- 12 Frederick S, Loewenstein G & O' Donoghue T (2002). Time discounting and time preference: a critical review. *Journal of Economic Literature*. **40**: 350–401.
- 13 Madden GJ, Petry NM, Badger GJ & Bickel WK (1997). Impulsive and self-control choices in opioid-dependent patients and non-drug-using control participants: drug and monetary rewards. *Exoerimental and Clinical Psychopharmacology.* **5**: 256–262.
- 14 Madden GJ, Bickel WK & Jacobs EA (1999). Discounting of delayed rewards in opioid-dependent outpatients: exponential or hyperbolic discounting functions. Experimental and Clinical Psychopharmacology. 7: 284–293.
- 15 Petry NM, Bickel WK & Arnett M (1998). Shortened time horizons and insensitivity to future consequences in heroin addicts. *Addiction.* **93**: 729–738.
- 16 Kirby KN, Petry NM, & Bickel WK (1999). Heroin addicts have higher discount rates for delayed rewards than non-drug-using controls. *Journal of Experimental Psychology: General*. 128: 78– 87.
- 17 Samuelson PA (1937). A note on measurement of utility. *Review of Economic Studies*. **4**: 155–161.

- 18 Mobini S, Chiang TJ, Al-Ruwaitea AS, Ho MY, Bradshaw CM, Szabadi E (2000). Effect of central 5-hydroxytryptamine depletion on inter-temporal choice: a quantitative analysis. *Psychopharmacology (Berl)*. **149**(3): 313–318.
- 19 Crean J, Richards JB, de Wit H (2002). Effect of tryptophan depletion on impulsive behavior in men with or without a family history of alcoholism. *Behavioral Brain Research* 136(2): 349–357.
- 20 Bickel WK, Odum AL, Madden GJ. (1999). Impulsivity and cigarette smoking: delay discounting in current, never, and ex-smokers. Psychopharmacology (Berl). 146: 447–454.
- 21 Ohmura Y, Takahashi T, Kitamura N, Wehr P (2006). Three-month stability of delay and probability discounting measures. Experimental & Clinical Psychopharmacology. 14(3): 318–328.
- 22 Sheehan DV, Lecrubier Y, Sheehan KH, Amorim P, Janavs J, Weiller E, Hergueta T, Baker R, Dunbar GC (1998). The Mini-International Neuropsychiatric Interview (M.I.N.I.): the development and validation of a structured diagnostic psychiatric interview for DSM-IV and ICD-10. Journal of Clinical Psychiatry. 59 Suppl. 20: 22–33.
- 23 Beck AT, Erbaugh J, Ward CH, Mock J, Mendelsohn M (1961). An inventory for measureing depression. Archives of General Psychiatry 4: 561.
- 24 Beck AT, Young J (1979). Handbook of studies on depression. Journal of Nervous and Mental Disease. **167**: 719.
- 25 Hiroe T, Kojima M, Yamamoto I, Nojima S, Kinoshita Y, Hashimoto N, Watanabe N, Maeda T, Furukawa TA (2005). Gradations of clinical severity and sensitivity to change assessed with the Beck Depression Inventory-II in Japanese patients with depression. *Psychiatry Research.* 135(3): 229–235.
- 26 Matsumoto T, Yamaguchi A, Chiba Y, Asami T, Iseki E, Hirayasu Y (2005). Self-burning versus self-cutting: patterns and implications of self-mutilation; a preliminary study of differences between self-cutting and self-burning in a Japanese juvenile detention center. Psychiatry Clin Neurosci. 59(1): 62–69.
- 27 Takahashi T (2005). Loss of self-control in intertemporal choice may be attributable to logarithmic time-perception. *Medical Hypotheses*. **65**: 691–693.
- 28 Takahashi T (2006). Time-estimation error following Weber-Fechner law may explain subadditive time-discounting. *Medical Hypotheses*. 67: 1372–1374.
- 29 Takahashi T (2007). Hyperbolic discounting may be reduced to electrical coupling in dopaminergic neural circuits. *Medical Hypotheses*. 69(1): 195–198.
- 30 Copelli M, Roque AC Oliveira RF and Kinouchi O (2002). Physics of psychophysics: Stevens and Weber–Fechner laws are transfer functions of excitable media, *Physical Review E*. 65: 060901
- 31 Burrell BD, Sahley CL, Muller KJ (2002). Differential effects of serotonin enhance activity of an electrically coupled neural network. *Journal of Neurophysiology*. 87(6): 2889–2895.
- 32 Takahashi T, Ikeda K, Fukushima H, Hasegawa T (2007). Salivary alpha-amylase levels and hyperbolic discounting in male humans. *NeuroEndocrinology Letters*. **28**(1): 17–20.
- 33 Kable JW, Glimcher PW (2007). The neural correlates of subjective value during intertemporal choice. *Nature Neuroscience*. **10**(12): 1625–133.